

Triac

Medium Power Use

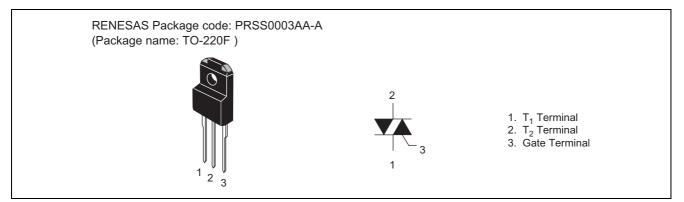
(The product guaranteed maximum junction temperature of 150°C)

REJ03G0460-0300 Rev.3.00 Mar 06, 2007

Features

- I_{T (RMS)} : 5 A
- V_{DRM} : 600 V
- I_{FGTI} , I_{RGTI} , I_{RGTII} : 20 mA (10 mA)^{Note5}
- Viso : 2000 V
- Insulated Type
- Planar Passivation Type

Outline



Applications

Switching mode power supply, light dimmer, electronic flasher unit, control of household equipment such as TV sets, stereo systems, refrigerator, washing machine, infrared kotatsu, carpet, solenoid driver, small motor control, copying machine, electric tool, electric heater control, and other general controlling device

Warning

- 1. Refer to the recommended circuit values around the triac before using.
- 2. Be sure to exchange the specification before using. Otherwise, general triacs with the maximum junction temperature of 125°C will be supplied.

Maximum Ratings

Parameter	Symbol	Voltage class	Unit	
Falameter	Symbol	12	Onic	
Repetitive peak off-state voltage ^{Note1}	V _{DRM}	600	V	
Non-repetitive peak off-state voltage ^{Note1}	V _{DSM}	720	V	

Parameter	Symbol	Ratings	Unit	Conditions
RMS on-state current	I _{T (RMS)}	5	A	Commercial frequency, sine full wave 360° conduction, Tc = 120°C
Surge on-state current	I _{TSM}	50	A	60Hz sinewave 1 full cycle, peak value, non-repetitive
I ² t for fusing	l ² t	10.4	A ² s	Value corresponding to 1 cycle of half wave 60Hz, surge on-state current
Peak gate power dissipation	P _{GM}	3	W	
Average gate power dissipation	P _{G (AV)}	0.3	W	
Peak gate voltage	V _{GM}	10	V	
Peak gate current	I _{GM}	2	А	
Junction temperature	Tj	- 40 to +150	°C	
Storage temperature	Tstg	- 40 to +150	°C	
Mass	—	2.0	g	Typical value
Isolation voltage	Viso	2000	V	Ta = 25°C, AC 1 minute, T ₁ ·T ₂ ·G terminal to case

Notes: 1. Gate open.

Electrical Characteristics

Parameter		Symbol	Min.	Тур.	Max.	Unit	Test conditions	
Repetitive peak off-state current		I _{DRM}	—	_	2.0	mA	Tj = 150°C, V _{DRM} applied	
On-state voltage		V _{TM}	-	—	1.8	V	Tc = 25°C, I_{TM} = 7 A, Instantaneous measurement	
Gate trigger voltage ^{Note2}	Ι	V_{FGTI}	—	_	1.5	V	$Tj = 25^{\circ}C, V_D = 6 V, R_L = 6 \Omega,$	
	II	V _{RGTI}	—	—	1.5	V	R _G = 330 Ω	
	III	V _{RGTIII}	—	—	1.5	V		
Gate trigger current ^{Note2}	Ι	I _{FGTI}	_		20 ^{Note5}	mA	$Tj = 25^{\circ}C, V_D = 6 V, R_L = 6 \Omega,$	
	II	I _{RGTI}	—	_	20 ^{Note5}	mA	R _G = 330 Ω	
	III	I _{RGTIII}	_	—	20 ^{Note5}	mA		
Gate non-trigger voltage		V_{GD}	0.2/0.1	_	_	V	$Tj = 125^{\circ}C/150^{\circ}C, V_D = 1/2 V_{DRM}$	
Thermal resistance		R _{th (j-c)}	—	_	4.0	°C/W	Junction to case ^{Note3}	
Critical-rate of rise of off-state commutating voltage ^{Note4}		(dv/dt)c	5/1	—	—	V/µs	Tj = 125°C/150°C	

Notes: 2. Measurement using the gate trigger characteristics measurement circuit.

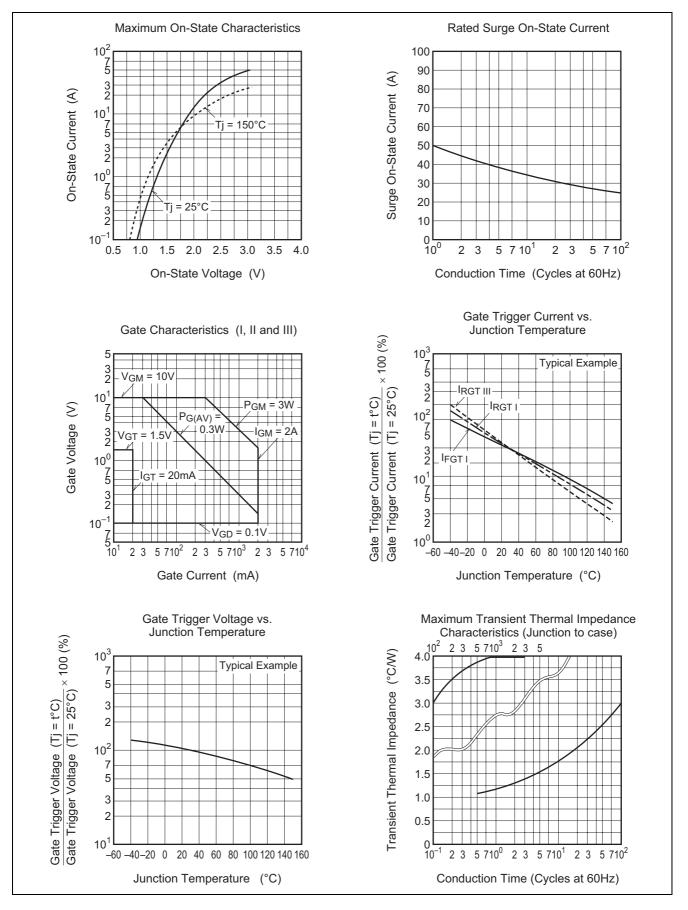
3. The contact thermal resistance $R_{th\,(c\text{-}f)}$ in case of greasing is 0.5°C/W.

4. Test conditions of the critical-rate of rise of off-state commutating voltage is shown in the table below.

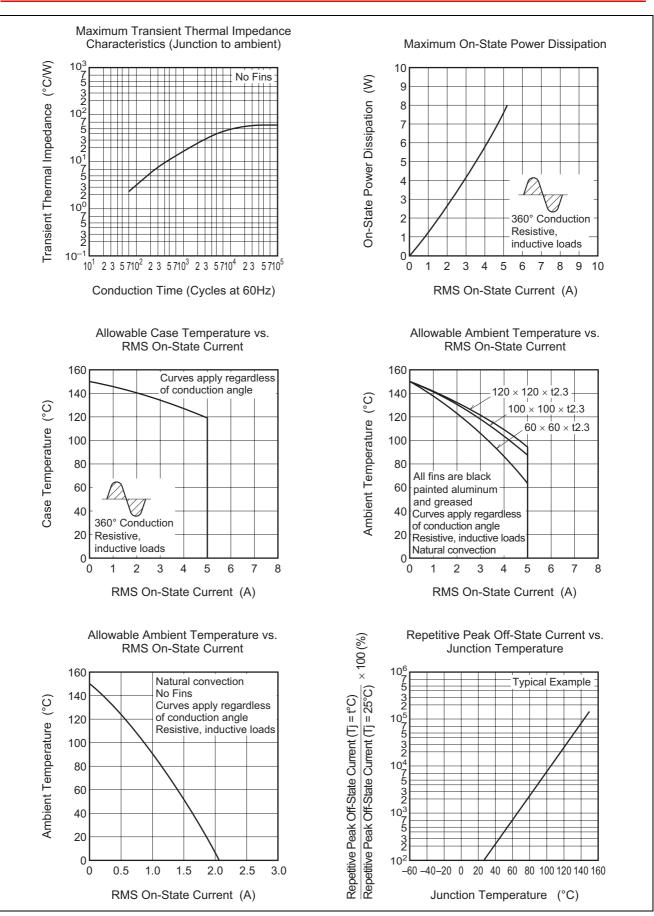
5. High sensitivity ($I_{GT} \le 10$ mA) is also available. (I_{GT} item: 1)

Test conditions	Commutating voltage and current waveforms (inductive load)
1. Junction temperature Tj = 125°C/150°C	Supply Voltage → Time
2. Rate of decay of on-state commutating current (di/dt)c = - 2.5 A/ms	Main Current (di/dt)c
3. Peak off-state voltage V _D = 400 V	Main Voltage (dv/df)c ∨ _D

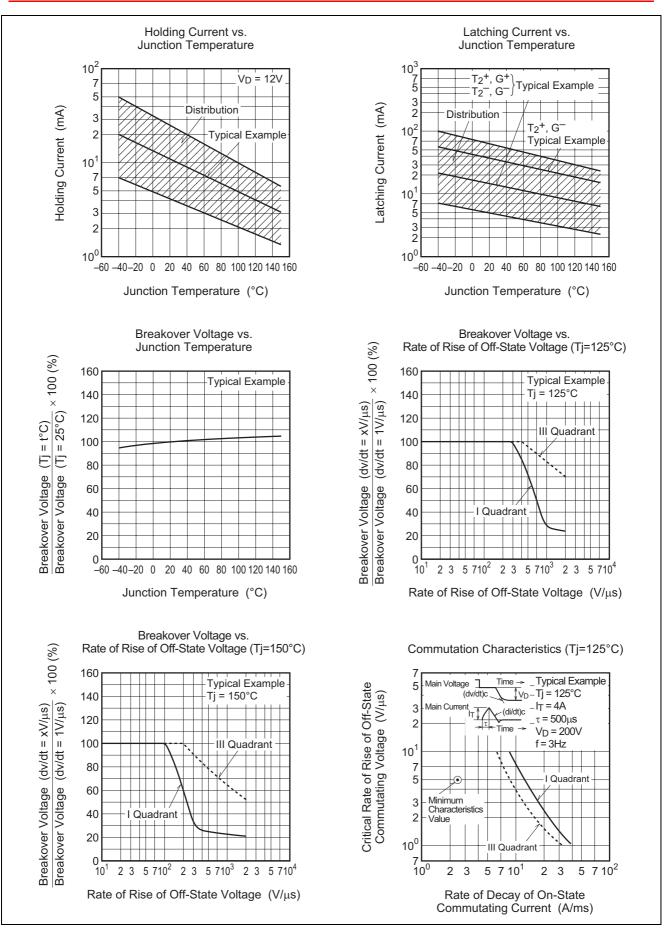
Performance Curves



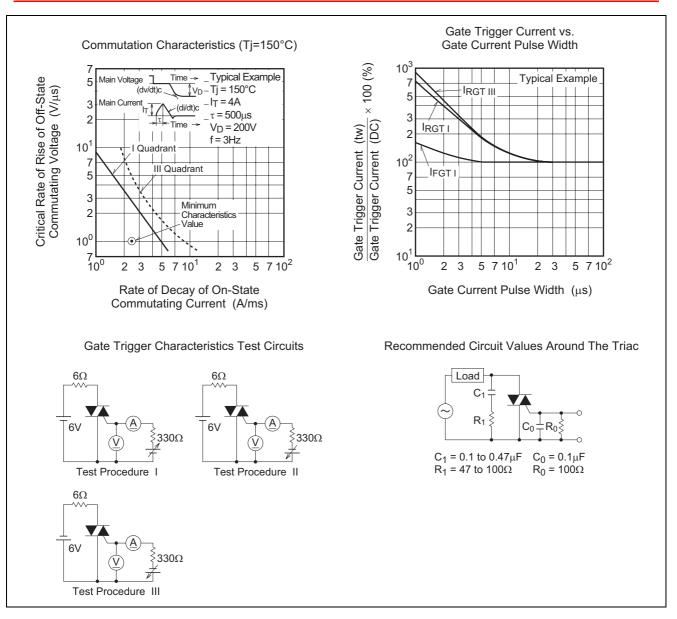






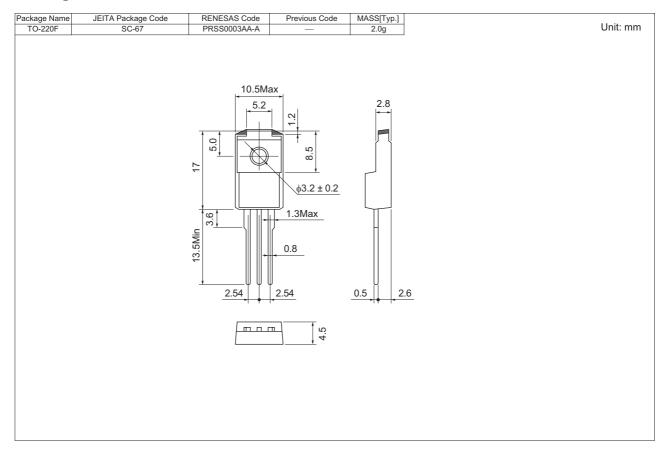








Package Dimensions



Order Code

Lead form	Standard packing	Quantity	Standard order code	Standard order code example
Straight type	Vinyl sack	100	Type name +B	BCR5PM-12LB
Lead form	Plastic Magazine (Tube)	50	Type name +B – Lead forming code	BCR5PM-12LB-A8

Note : Please confirm the specification about the shipping in detail.

RenesasTechnology Corp. sales Strategic Planning Div. Nippon Bldg., 2-6-2, Ohte-machi, Chiyoda-ku, Tokyo 100-0004, Japan

- Benesas lechnology Corp. Sales Strategic Planning Div. Nippon Bldg., 2-6-2, Ohte-machi, Chiyoda-ku, Tokyo 100-0004, Japan
 Pines
 This document is provided for reference purposes only so that Renesas customers may select the appropriate Renesas products for their use. Renesas neither makes warranties or representations with respect to the accuracy or completeness of the information in this document.
 But not infinited to, product data. diagrams, charts, programs, algorithms, and application scule as the development of weapons of mass and regulations, and proceedures required by such laws and regulation.
 All information in the purpose of any other military use. When exporting the products or the technology described herein, you should follow the applicable export control laws and regulations, and proceedures required by such laws and regulations.
 All information included in this document, such as product data, diagrams, charts, programs, algorithms, and application oracit useraphes, is current as of the date this document, but has product data, diagrams, charts, programs, algorithms, and application is activated in this document, but has product data, diagrams, charts, programs, algorithms, and application is additional and different information in the date this document, but Renesas assumes no liability whattosever for any damages incurred as a constraint of the data different information in this document, but Renesas assumes no liability whattosever for any damages incurred as a different information in this document, but Renesas as products are not eleval and product data. Has a state and the data different information in the data different information in this document, but Renesas as sub data bat disclosed through expressions in the information in the data different information include in th



RENESAS SALES OFFICES

Refer to "http://www.renesas.com/en/network" for the latest and detailed information.

Renesas Technology America, Inc.

450 Holger Way, San Jose, CA 95134-1368, U.S.A Tel: <1> (408) 382-7500, Fax: <1> (408) 382-7501

Renesas Technology Europe Limited Dukes Meadow, Millboard Road, Bourne End, Buckinghamshire, SL8 5FH, U.K. Tel: <44> (1628) 585-100, Fax: <44> (1628) 585-900

Renesas Technology (Shanghai) Co., Ltd. Unit 204, 205, AZIACenter, No.1233 Lujiazui Ring Rd, Pudong District, Shanghai, China 200120 Tel: <86> (21) 5877-1818, Fax: <86> (21) 6887-7898

Renesas Technology Hong Kong Ltd. 7th Floor, North Tower, World Finance Centre, Harbour City, 1 Canton Road, Tsimshatsui, Kowloon, Hong Kong Tel: <852> 2265-6688, Fax: <852> 2730-6071

Renesas Technology Taiwan Co., Ltd. 10th Floor, No.99, Fushing North Road, Taipei, Taiwan Tel: <886> (2) 2715-2888, Fax: <886> (2) 2713-2999

Renesas Technology Singapore Pte. Ltd.

1 Harbour Front Avenue, #06-10, Keppel Bay Tower, Singapore 098632 Tel: <65> 6213-0200, Fax: <65> 6278-8001

Renesas Technology Korea Co., Ltd. Kukje Center Bldg. 18th Fl., 191, 2-ka, Hangang-ro, Yongsan-ku, Seoul 140-702, Korea Tel: <82> (2) 796-3115, Fax: <82> (2) 796-2145

Renesas Technology Malaysia Sdn. Bhd Unit 906, Block B, Menara Amcorp, Amcorp Trade Centre, No.18, Jalan Persiaran Barat, 46050 Petaling Jaya, Selangor Darul Ehsan, Malaysia Tel: <603> 7955-9390, Fax: <603> 7955-9510

http://www.renesas.com